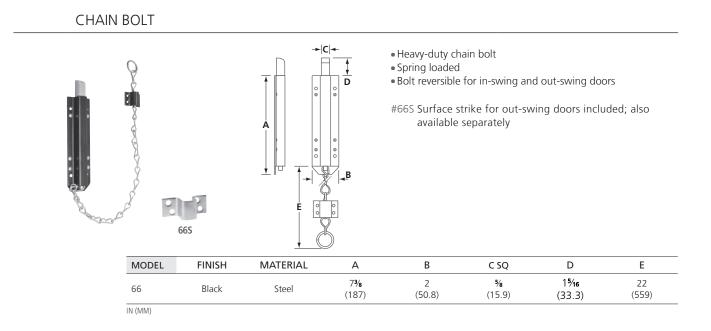
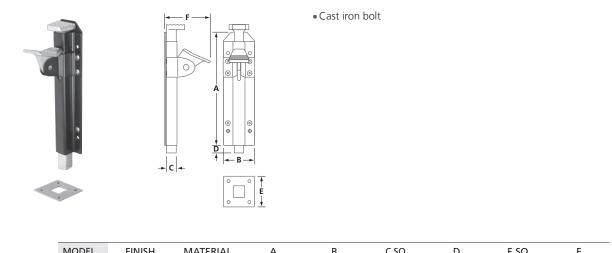
# **BOLTS & HASPS** GENERAL HARDWARE



### FOOT BOLT

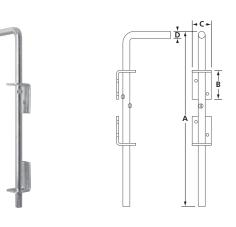


| MODEL   | FINISH | MATERIAL | А                     | В           | C SQ                 | D           | E SQ        | F                  |
|---------|--------|----------|-----------------------|-------------|----------------------|-------------|-------------|--------------------|
| 68      | Black  | Steel    | 7 <b>3⁄8</b><br>(187) | 2<br>(50.8) | <b>5⁄8</b><br>(15.9) | 1<br>(25.4) | 2<br>(50.8) | 2 <b>%</b><br>(73) |
| IN (MM) |        |          |                       |             |                      |             |             |                    |

# **BOLTS & HASPS**

GENERAL HARDWARE

### 12" CANE BOLT – HEAVY DUTY



Mounting hardware included: wood screws

| MODEL   | FINISH      | MATERIAL | А           | В           | С                       | D                           |
|---------|-------------|----------|-------------|-------------|-------------------------|-----------------------------|
| 1069    | Zinc plated | Steel    | 12<br>(305) | 2<br>(50.8) | 1 <b>5⁄16</b><br>(33.3) | 15 <sub>/32</sub><br>(11.9) |
| IN (MM) |             |          |             |             |                         |                             |

# SECRET GATE LATCH

H601

| H601-15 |       |        |                  | ↓<br>↓<br>↓<br>↓<br>¢ | • Mountir                           | ng hardware ir       | ncluded: wood               | screws              |      |
|---------|-------|--------|------------------|-----------------------|-------------------------------------|----------------------|-----------------------------|---------------------|------|
|         | MODEL | FINISH | MATERIAL         | А                     | В                                   | С                    | D                           | E                   | /BOX |
|         | H601  | 15     | Zinc<br>die-cast | 2 <b>¼</b><br>(57)    | 1 <b>15⁄<sub>16</sub></b><br>(49.2) | <b>5⁄8</b><br>(15.9) | 11/ <sub>16</sub><br>(17.5) | <b>³∕8</b><br>(9.5) | 10   |

IN (MM) 15: SATIN NICKEL

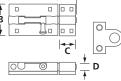
# **BOLTS & HASPS**

GENERAL HARDWARE

1068, 7210

#### STANDARD PADBOLTS





-|≁E≻



#### 1068

• Also available retail packaged (#1068AP6C / #1068ZP8C)

 Mounting hardware included: wood screws (retail package includes carriage bolts and wood screws)

#### 7210

• Mounting hardware included: wood screws

| MODEL   | FINISH      | MATERIAL | А                    | В                          | С                    | øD                          | E                      | MAX PADLOCK<br>SHACKLE DIA | /BOX |
|---------|-------------|----------|----------------------|----------------------------|----------------------|-----------------------------|------------------------|----------------------------|------|
| 1068ZP6 | Zinc plated | Steel    | 4 <b>½</b><br>(114)  | 211/ <sub>16</sub><br>(68) | 1 <b>½</b><br>(38.1) | 19 <sub>/32</sub><br>(15.1) | 1 <b>13⁄16</b><br>(46) | <b>³∕8</b><br>(9.5)        | 5    |
| 1068ZP8 | Zinc plated | Steel    | 6<br>(152)           | 2 <b>%</b><br>(67)         | 1 <b>½</b><br>(38.1) | 1 <b>½</b><br>(38.1)        | 1 <b>½</b><br>(38.1)   | <b>³∕8</b><br>(9.5)        | 5    |
| 7210ZP6 | Zinc plated | Steel    | 4 <b>5%</b><br>(117) | 1 <b>%</b><br>(41.3)       | 1¼<br>(31.8)         | <b>7⁄16</b><br>(11.1)       | 1 <b>¼</b><br>(31.8)   | 1⁄4<br>(6.4)               | 10   |

D

IN (MM)

# EXTRA HEAVY DUTY PADBOLT

| MODEL | FINISH      | MATERIAL | А          | В         | С                       | øD                          | E                     | MAX PADLOCK<br>SHACKLE DIA | /BOX |
|-------|-------------|----------|------------|-----------|-------------------------|-----------------------------|-----------------------|----------------------------|------|
| 168K  | Zinc plated | Steel    | 5<br>(127) | 3<br>(76) | 1 <b>³⁄16</b><br>(30.2) | <sup>13</sup> ⁄16<br>(20.6) | 2 <b>³⁄16</b><br>(56) | <b>½</b><br>(12.7)         | 5    |

D

IN (MM)



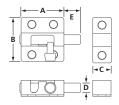
168

# **BOLTS & HASPS**

GENERAL HARDWARE

### STEEL BARREL BOLT





Mounting hardware included: wood screws

| MODEL    | FINISH      | MATERIAL | А                      | В                                   | С                    | øD                   | E                    | /BOX |
|----------|-------------|----------|------------------------|-------------------------------------|----------------------|----------------------|----------------------|------|
| 0711ZP2  | Zinc plated | Steel    | 1 <b>³⁄8</b><br>(34.9) | 1 <b>7⁄16</b><br>(36.5)             | <b>5%</b><br>(15.9)  | <b>5⁄16</b><br>(7.9) | <b>%16</b><br>(14.3) | 20   |
| 0711ZP25 | Zinc plated | Steel    | 1 <b>¾</b><br>(44.5)   | 1 <b>7⁄<sub>16<br/>(36.5)</sub></b> | <b>5%</b><br>(15.9)  | <b>5⁄16</b><br>(7.9) | <b>5%</b><br>(15.9)  | 12   |
| 0711ZP3  | Zinc plated | Steel    | 2 <b>½</b><br>(54)     | 1 <b>7⁄16</b><br>(36.5)             | <b>5%</b><br>(15.9)  | <b>5⁄16</b><br>(7.9) | <b>³⁄4</b><br>(19.1) | 12   |
| 0711ZP4  | Zinc plated | Steel    | 3<br>(76)              | 1 <b>½</b><br>(38.1)                | <b>5%</b><br>(15.9)  | <b>5⁄16</b><br>(7.9) | 1<br>(25.4)          | 12   |
| 0711ZP5  | Zinc plated | Steel    | 3 <b>¾</b><br>(95)     | 1 <b>½</b><br>(38.1)                | <b>5%8</b><br>(15.9) | <b>5⁄16</b><br>(7.9) | 1<br>(25.4)          | 12   |
| 0711ZP6  | Zinc plated | Steel    | 4 <b>5%</b><br>(117)   | 1 <b>½</b><br>(38.1)                | <b>5%</b><br>(15.9)  | <b>5⁄16</b><br>(7.9) | 1<br>(25.4)          | 12   |

IN (MM)

\_\_\_\_\_

0711

PARAMOUNT