
DOOR CONTROL SECURTIY & SPECIALTY HARDWARE

REMOVABLE DOOR MULLION

M418NF, M424FR



GRAVITY DOOR COORDINATOR

UNTER

- UL listed for fire doors, conforms to ANSI/BHMA 156.3 type 21
- For use on paired doors with astragal up to 4" (102 mm) to allow inactive door to close before active door
- Non-handed
- Surface mounted
- Solid brass, satin chrome finish
- Nylon and rubber rollers and strike plate provide quiet and efficient operation and help protect the doors from damage
- Mounting hardware included: machine screws

DCG9	-26D	
MODEL	FINISH	

MODEL	USAGI

MODEL	os/(dE
DCG7	Use with paired doors with an active door size (with astragal) \leq 48" (1290 mm) wide OR paired doors with an inactive door (with astragal) \leq 40" (1016 mm) wide OR paired doors both with astragals \leq 34" (864 mm) wide
DCG9	Use with paired doors with active door size (with astragal) > 48 $^{\circ}$ (1290 mm) wide OR paired doors with inactive door with astragal > 40 $^{\circ}$ (1016 mm) wide OR paired doors both with astragal > 34 $^{\circ}$ (86 mm) wide

PARAMOUNT

DCG7, DCG9

DOOR CONTROL

SECURTIY & SPECIALTY HARDWARE

DOOR COORDINATOR - SURFACE MOUNTED

DCM, DCFB, DCMB

-
 UL listed fire door coordinator Use on paired doors (with or with out astragal) to allow inactive door to close before active door Non-handed Surface mounted Aluminum extrusion with steel components Active door holding lever with adjustable tension Mounting hardware included: machine screws Anodized aluminum finish (28) Filler bars – available Mounting brackets for other components – available
DCSM 42 28 MODEL SIZE FINISH
MODEL SIZE FINISH
MODEL SIZE FINISH SIZE LENGTH USAGE
MODEL SIZE FINISH SIZE LENGTH USAGE 32 32 (813) For openings 34–52* (864–1320 mm) or a pair of 24* (610 mm) doors

MOUNTING BRACKETS



DCMB4250-BLK

- Allows other components to be installed over door coordinator
- Use with door frames with a door stop height of %" (16 mm) and a minimum door stop width of 2½" (64 mm)
- Sold individually



DCMB4750-BLK

- Allows other components to be installed over door coordinator
- Use with door frames with a door stop height of %" (16 mm) and a door stop width between %-2¼" (22-57 mm)
- Sold individually

FILLER BARS



DCFB

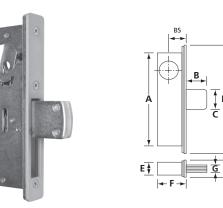
- DCSM coordinators do not always cover entire length of door stop. Filler bars are used maintain a clean aesthetic look.
- Aluminum extrusion, anodized finish (28)

ITEM	DIMENSIONS*
DCFB18-28	18x15/8x5/8 (457x41x16)
DCFB32-28	32 x 15/8 x 5/8 (813 x 41 x 16)
DCFB42-28	42×15%×5% (1067×41×16)

IN (MM) (*) LENGTH X WIDTH X HEIGHT

SECURTIY & SPECIALTY HARDWARE

DOREX DB2100 DEADBOLT LOCK

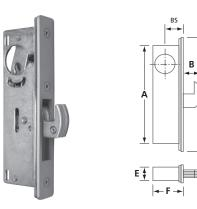


- Heavy zinc plated steel construction
- 5-ply laminated steel pivot bolt with 3 case-hardened center plies plus hardened roll pin (sawing test meets ANSI performance specifications)
- 13/8" (35.1 mm) bolt throw
- Non-handed
- Cylinder backset: %" (22.2 mm), ³¹/₃₂" (24.6 mm) or 11/₈" (28.6 mm)
- Lock accepts standard 1³/₂" (29.4 mm) diameter mortise cylinder with cam A (Adams Rite type)
- Flat anodized aluminum (#FP11) faceplate included
- Other faceplates available, see page 3

MODEL	FINISH	BS	А	В	С	D	Е	F	G	Н	/CASE
DB2101-1	AL	7⁄8 (22.2)	6 (152.7)	1 ¾ (35.1)	1 ¾ (34.4)	6 % (174.6)	29_{/32} (22.8)	1 1%32 (40.0)	5∕8 (15.3)	1 (25.4)	25
DB2102-1	AL	^{31/₃₂} (24.6)	6 (152.7)	1 ¾ (35.1)	1 ¾ (34.4)	6 % (174.6)	29/₃₂ (22.8)	1 5/8 (41.2)	5⁄8 (15.3)	1 (25.4)	25
DB2103-1	AL, DU	1 ½ (28.6)	6 (152.7)	1 ¾ (35.1)	1 ¾ (34.4)	6 % (174.6)	29_{/32} (22.8)	1 25/32 (45.1)	5⁄8 (15.3)	1 (25.4)	25

IN (MM) AL: ALUMINUM DU: DARK BRONZE

DOREX HB2300 HOOKBOLT LOCK



- Heavy zinc plated steel construction
- 5-ply laminated steel pivot bolt with 3 case-hardened center plies plus hardened roll pin (sawing test meets ANSI performance specifications)
- ¹³⁄16" (20.5 mm) bolt throw
- Non-handed
- Cylinder backset: 31/32" (24.6 mm) or 11/8 " (28.6 mm)
- \bullet Lock accepts standard $15\!\!/_{2}$ " (29.4 mm) diameter mortise cylinder with cam A (Adams Rite type)
- Flat anodized aluminum (#FP21) faceplate included
- Other faceplates available, see page 3

MODEL	FINISH	BS	А	В	С	D	E	F	G	Н	/CASE
HB2302-1	AL, DU	³¹ / ₃₂ (24.6)	6 (152.7)	17/32 (13.4)	1 ¼ (31.8)	6 % (174.6)	29_{/32} (22.9)	1 5⁄8 (41.4)	5%8 (15.3)	1 (25.4)	25
HB2303-1	AL, DU	1 ½ (28.6)	6 (152.7)	17/ ₃₂ (13.4)	1 ¼ (31.8)	6 % (174.6)	29_{/32} (22.9)	1 25⁄32 (45.1)	5∕8 (15.3)	1 (25.4)	25

Ċ

IN (MM) AL: ALUMINUM DU: DARK BRONZE

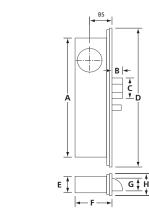


HB23

DB21

SECURTIY & SPECIALTY HARDWARE

DOREX DL2400 DEADLATCH LOCK



- Heavy zinc plated steel construction
- Chrome plated latch bolt with Delrin insert for smooth, quiet latching
- 1/2" (12.7 mm) latch throw
- Zinc alloy dead locking pin
- Left or right handed, field reversible
- Cylinder backset: ³¹/₃₂" (24.6 mm) or 1¹/₈" (28.6 mm)
- Lock accepts standard 15/32" (29.4 mm) diameter mortise cylinder with cam A (Adams Rite type)
- Key or turn-button controlled latch dogging
- Radius anodized aluminum (#FP32) faceplate included
- Other faceplates available, see page 3

MODEL	FINISH	HANDING	BS	А	В	С	D	E	F	G	Н	/CASE
DL2412-2	AL, DU	LEFT	31/ ₃₂ (24.6)	5 27⁄32	1/2	1	6 %	7⁄8	1 19⁄32	5⁄8	1	25
DL2422-2	AL, DU	RIGHT		(148.1)	(12.7)	(25.3)	(174.6)	(22.2)	(40.6)	(16.2)	(25.4)	25
DL2413-2	AL, DU	LEFT	1 ½ (28.6)	5 27/32	1/2	1	6 %	7/8	1 ¹⁹ ⁄32	5⁄8	1	25
DL2423-2	AL, DU	RIGHT		(148.1)	(12.7)	(25.3)	(174.6)	(22.2)	(40.6)	(16.2)	(25.4)	25

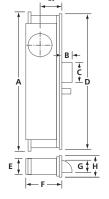
IN (MM) AL: ALUMINUM DU: DARK BRONZE

DOREX DL2500 DEADLATCH LOCK - HEAVY DUTY

DL25

DL24





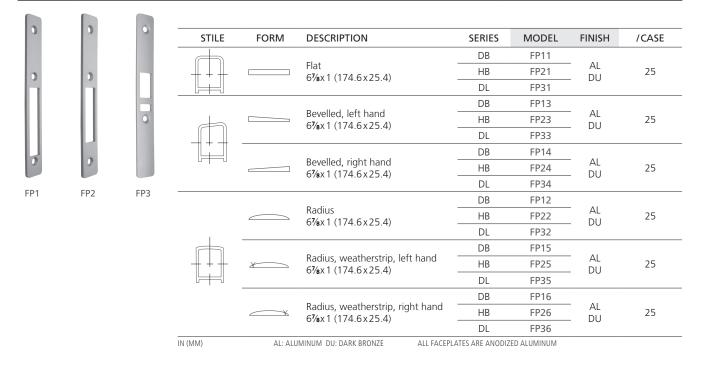
- Heavy zinc plated steel construction
- Adjustable mounting studs for easy lock alignment
- Solid zinc alloy latch bolt with 1/2" (12.7 mm) throw
- Zinc alloy dead locking pin
- Left or right handed, field reversible
- Cylinder backset: ³¹/₃₂" (24.6 mm) or 1¹/₈" (28.6 mm)
- Lock accepts standard 15/32" (29.4 mm) diameter mortise cylinder with cam A (Adams Rite type)
- Key or turn-button controlled latch dogging
- Radius anodized aluminum (#FP32) faceplate included
- Other faceplates available, see page 3

MODEL	FINISH	HANDING	BS	А	В	С	D	E	F	G	Н	/CASE
DL2512-2	AL	LEFT	³¹ / ₃₂	7	1/2	1	6 %	7⁄8	15⁄8	5⁄8	1	25
DL2522-2	AL	RIGHT	(24.6)	(177.8)	(12.7)	(25.4)	(174.6)	(22.5)	(41.2)	(15.7)	(25.4)	25
DL2513-2	AL	LEFT	11/8	7	1/2	1	6%	7⁄8	15⁄8	5/8	1	25
DL2523-2	AL, DU	RIGHT	(28.6)	(177.8)	(12.7)	(25.4)	(174.6)	(22.5)	(41.2)	(15.7)	(25.4)	25

N (MM) AL: ALUMINUM DU: DARK BRONZE

SECURTIY & SPECIALTY HARDWARE

DOREX MORTISE LOCK FACEPLATES



DOREX VARIOUS ACCESSORIES



LS02

LS01 DL STRIKE

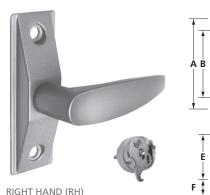
- Standard flat stainless steel deadlatch strike
- Includes dustbox, mounting plate and machine screws

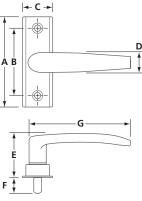
LS02 DL STRIKE

- Flat reversible stainless steel deadlatch strike (used when converting to DL series from door prepped for DB or HB series)
- Includes black plastic dust box, steel mounting plate and machine screws

SECURTIY & SPECIALTY HARDWARE

DOREX[®] LEVER HANDLE





• Lever handle with cam for DL2000 series deadlatch, to be used on 1¾" (44 mm) thick aluminum doors

- Left hand or right hand, field reversible
- Sturdy and dependable aluminum alloy construction
- Hardened steel spindle and cam
- 3" (76 mm) center to center mounting holes
- Cam (#0112PLUGLH / RH) included but also sold separately

#0112RH for Left Hand Reverse (LHR) or right hand (RH) outswing doors #0112LH for Right Hand Reverse (RHR) or left hand (LH) outswing doors

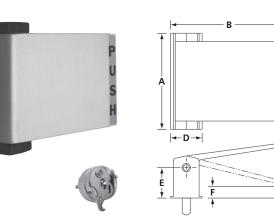
For LH handle in Left Hand Reversed use #0112PLUGRH For RH handle in Right Hand Reversed use #0112PLUGLH

	()
	CLIONA/NI
HANDLE	SHOVVIN
	5

MODEL	HAND	FINISH	А	В	С	D	Е	F	G	/CASE
0112	LH, RH	20D, 28	4 (101.5)	3 (76.0)	1 1½ (34.0)	7⁄8 (22.4)	1 15⁄16 (48.8)	²³ / ₃₂ (18.0)	3 ¾ (95.1)	50

IN (MM) LH: LEFT HAND, RH: RIGHT HAND 20D: DARK BRONZE 28: ALUMINUM

DOREX PUSH/PULL PADDLE



- PUSH / PULL paddle with cam for DL2000 series deadlatch
- Left hand or right hand, field reversible
- Zinc alloy base
- Extruded and anodized aluminum paddle
- 3" (76.2 mm) center to center concealed mounting holes
- Spring (#5590S) and extension kit (#5590SPK) for
- 2¹⁄₄" (57.2 mm) door thickness are available
- Cam (0112PLUGLH / RH) included but also sold separately
- #5590*R for Left Hand Reverse (LHR) or right hand (RH) outswing doors #5590*L for Right Hand Reverse (RHR) or
- left hand (LH) outswing doors

For LH handle in Left Hand Reversed use #0112PLUGRH For RH handle in Right Hand Reversed use #0112PLUGLH

MODEL	FINISH	HAND	А	В	С	D	E	F	G	/CASE
5590	20D, 28	L, R	4 1/₃₂ (102.8)	4 ¹⁵ ⁄16 (125.7)	311/32 (85.0)	1 11/32 (34.0)	1 5⁄16 (33.0)	%16 (14.0)	2 ¾ (60.0)	20

IN (MM) L: LEFT HAND, R: RIGHT HAND 20D: DARK BRONZE 28: ALUMINUM



SECURTIY & SPECIALTY HARDWARE

MORTISE CYLINDERS – BRASS

CBM





KEY CYLINDER

- Solid brass construction with aluminum clad face
- 5-pin, or 5-pin drilled for 6-pin
- Trim ring included
- Keyways: Schlage (SC), Yale #9 (Y9) or Weiser (WR)
- Includes 2 keys
- Cams: Adams Rite type (cam A) or Yale type (cam B)

CBM	118	Α	– SC	KD -	- 28
MODEL	LENGTH	CAM	KEY	KEYING	FINISH

MODEL	LENGTH	øA	В	øC	CAM	KEYWAY	KEYING	PINS	FINISH	/CASE
CBM	100	1 ¾ (35)	1 (25.4)	1 5⁄32 (29.1)	А, В	SC, Y9, WR	KA, K2, KD	5	20D, 26D, 28	100
CBM	118	1 ¾ (35)	1 1⁄8 (29)	1 5⁄32 (29.1)	А, В	SC, Y9, WR	KA, K2, KD	5*	20D, 28	100
CBM	114	1 ¾ (35)	1 ¼ (32)	1 5⁄32 (29.1)	А, В	SC, Y9, WR	KA, K2, K3, KD	5*	20D, 28	100

IN(MM) (*) 5-PIN CYLINDER, DRILLED 6

20D: DARK BRONZE 28: ALUMINUM KA: KEYED ALIKE K2: KEYED ALIKE, PAIRED CYLINDERS, 50 PAIRS PER CASE KD: KEYED DIFFERENT





CBM-DM



- B

DUMMY CYLINDER

• Solid brass construction with aluminum clad face

• Trim ring included

CBM	100 -	DM	- 28
MODEL	LENGTH	TYPE	FINISH

THUMB-TURN CYLINDER

• Solid brass construction with aluminum clad face

• Trim ring included

• Cams: Adams Rite type (cam A) or Yale type (cam B)

CBM	100	А	– T1 –	28
MODEL	LENGTH	CAM	TYPE	FINISH

IODEL	LENGTH	øА	В	øС	CAM*	TYPE	FINISH	/CASE
BM	100	1 ¾ (35)	1 (25.4)	1 5⁄32 (29.1)	А, В	DM, T1	20D, 28	100
	100	(35)	. ,	(29.1)	,	DM, T1	20D, 28	

IN (MM) (*) LEAVE BLANK WHEN ORDERING DUMMY CYLINDER

20D: DARK BRONZE 28: ALUMINUM

SECURTIY & SPECIALTY HARDWARE

MORTISE CYLINDERS – ZINC

CZM



- Solid zinc construction with aluminum clad face
- 5-pin cylinder
- Trim ring included
- Keyways: Schlage (SC), Yale #9 (Y9) or Weiser (WR)
- Includes 2 keys
- Cams: Adams Rite type (cam A) or Yale type (cam B)

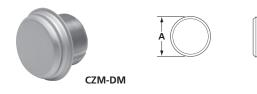
CZM	100	А	– SC	KD -	- 28
MODEL	LENGTH	CAM	KEY	KEYING	FINISH

MODEL	LENGTH	øA	В	øC	CAM	KEYWAY	KEYING	PINS	FINISH	/CASE
CZM	100	1 ¾ (35)	1 (25.4)	1 5⁄32 (29.1)	А, В	SC, Y9	KA, KA2, KD	5	20D, 28	100

IN (MM)

- B

20D: DARK BRONZE 28: ALUMINUM KA: KEYED ALIKE K2: KEYED ALIKE, PAIRED CYLINDERS, 50 PAIRS PER CASE KD: KEYED DIFFERENT



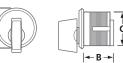
DUMMY CYLINDER

• Solid zinc construction with aluminum clad face

• Trim ring included

CZM	100 -	DM	- 28	
MODEL	LENGTH	TYPE	FINISH	





- B -►

THUMB-TURN CYLINDER

• Solid zinc construction with aluminum clad face

• Trim ring included

• Cams: Adams Rite type (cam A) or Yale type (cam B)

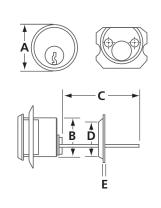
CZM 100 A – T1 –	28
MODEL LENGTH CAM TYPE F	FINISH

MODEL	LENGTH	øA	В	øС	CAM*	TYPE	FINISH	/CASE
CZM	100	1 ¾ (35)	1 (25.4)	1 5⁄32 (29.1)	А, В	DM, T1	20D, 28	100
IN (MM) (*)	LEAVE BLANK WH	IEN ORDER	ING DUMMY	CYLINDER		20D: DARK BRONZE 28: A	ALUMINUM	

SECURTIY & SPECIALTY HARDWARE

RIM CYLINDER





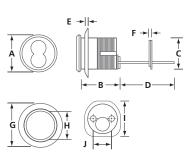
- Solid brass with aluminum clad face, trim ring included
- Cylinder length: 114 = 1¼" (32 mm) Keyways: Schlage (SC), Yale #9 (Y9) or Weiser (WR)
- 2 keys included
- Standard tailpiece and mounting hardware

CBR	114	-	Y9	KD -	- 26D
MODEL	LENGTH		KEY	KEYING	FINISH

MODEL	øA	øB	С	D	Е
CDD	13⁄8	15⁄32	2 7/16	11⁄4	1⁄16
CBR	(34.5)	(29.1)	(62)	(32)	(1.6)

IN (MM) 26D: SATIN CHROME

MORTISE/RIM COMBO SFIC CYLINDER HOUSING



 Solid brass housing for "BEST" small format interchangeable core 7-pin cylinder

• Can be used as a mortise cylinder (Schlage cam) or as a rim cylinder with floating tail piece

	– 26D	9807H -
MODEL FINISH	FINISH	MODEL

MODEL	øА	В	øС	D	Е	F	øG	Н	I.	J
9807H	1 5⁄16 (33.3)	1 15⁄32 (37.2)	1 5⁄32 (29.4)	1 5⁄16 (33.3)	1⁄4 (6.4)	³∕16 (4.8)	1 5⁄8 (41.3)	1 5⁄32 (29.4)	1 %16 (39.7)	27/32 (21.0
IN (MM)										

MODEL	LENGTH	CAM	TAIL PIECE	KEYING	FINISH	/CASE
9807H	1 ¾ (35)	Schlage	Floating		26D	10
IN (MM)	26D: SATIN CHROME					

26D: SATIN CHROME



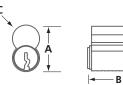
9807H

CBR

SECURTIY & SPECIALTY HARDWARE

BEST[®] F-TYPE SFIC CORE





• Solid brass 7 pin small format interchangable core (SFIC) • Best[®] F-Type

0-bitted



MODEL	FINISH	MATERIAL	А	В	øC
CBI-BF7	26D	BRASS	0.96 (24.26)	1.25 (31.8)	0.56 (14.1)

IN (MM) 26D: SATIN CHROME

06.012

PARAMOUNT

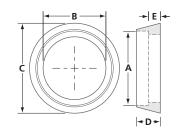
UT NOTICE.

CBI

SECURTIY & SPECIALTY HARDWARE

CYLINDER TRIM RINGS



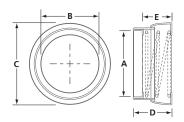


MODEL	FINISH	MATERIAL	øА	øB	øC	D	E	/BOX
8175	10B, 26D	Hardened steel	1 13⁄32 (36.0)	1 ³⁄16 (30.0)	1 11/16 (42.9)	7⁄16 (11.4)	9⁄32 (7.0)	50
8185	10B, 26D	Hardened steel	11⁄2 (37.8)	1 ³⁄16 (30.0)	1 11⁄16 (42.9)	9⁄32 (7.3)	³∕16 (4.4)	50
819A	28	Aluminum	1 11⁄32 (34.0)	1 7⁄32 (31)	1 % (47.6)	1⁄8 (3.75)	³∕₃₂ (2.0)	100

IN (MM) 10B: OIL RUBBED BRONZE 26D: SATIN CHROME 28: ALUMINUM

ADJUSTABLE CYLINDER TRIM RING



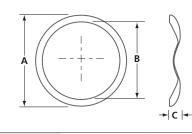


MODEL	FINISH	MATERIAL	øA	øB	øC	D	E	/BOX
8145	26D	Steel	1 ¾ (35.0)	1 ³⁄16 (30.0)	2 (50.8)	%₁₅–7 /8 (14.3–22.2)	²⁷/₆₄ – ⁴⁷/₆₄ (10.7–18.6)	250

IN (MM) 26D: SATIN CHROME

SECURTIY & SPECIALTY HARDWARE

SPRING WASHER

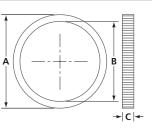


• Stainless steel spring washer for 15/32" (29 mm) mortise cylinder

MODEL	MATERIAL	øA	øB	С	/BOX
8205	Stainless steel	1 ¾ (35)	1 5⁄32 (29)	5⁄32 (4.1)	500

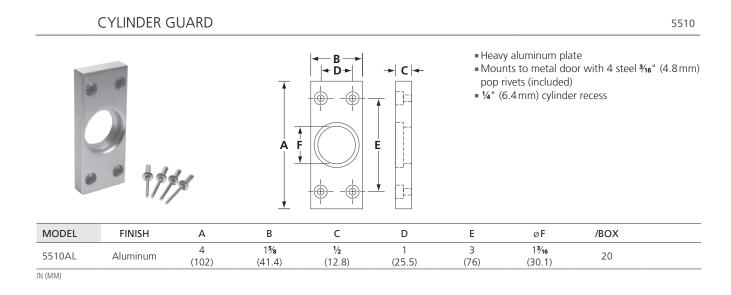
MORTISE CYLINDER RING NUT





 Solid brass threaded locking ring nut for 1⁵/₃₂" (29 mm) mortise cylinder

MATERIAL	øA	øB	С	/BOX
Brass	1 5⁄16 (33.5)	1 ½ (28.6)	5⁄32 (4.1)	100
		Brass 15/16	Bracs 15/16 11/8	Brass 15/16 11/8 5/32

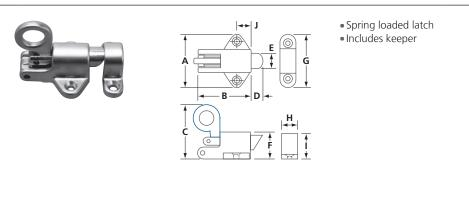


WINDOW HARDWARE

SECURTIY & SPECIALTY HARDWARE

TRANSOM CATCH

DC25



MODEL	FINISH	MATERIAL	А	В	С	D	E	F	G	Н	I	J	/BOX
DC25	SL	Zinc die-cast	1 13⁄16 (46)	1 ¾ (44.5)	1 ¾ (44.5)	13_{/32} (10.3)	½ (12.7)	7⁄8 (22.2)	1 ¾ (44.5)	½ (12.7)	7⁄8 (22.2)	½ (12.7)	20

IN (MM) SL: SLIVER LAQUER

SASH HOOK



- Zinc die-cast hook
- Chrome plated

• Available with ³/₄" (19 mm) diameter, 6 ft. or 12 ft. (1.83 m or 3.66 m) vinyl covered wood pole

MODEL	DESCRIPTION	/BOX
DC60	Hook only, no pole	30
DC60P	Hook with 6 ft. (1.83 m) vinyl covered pole	20

DC60